0

1. What is your gender

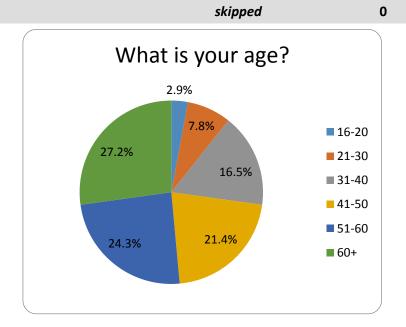
Answer Choice		Response Percent	Response Total
1	Male	33.0%	34
2	Female	64.1%	66
3	Prefer not to say	2.9%	3
		answered	103

Wha	ıt is your	gender?
2.99	%	
	33.0%	■ Male
		■ Female
64.1%		■ Prefer not to say

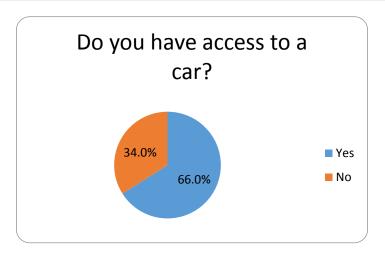
skipped

2. What is your age?

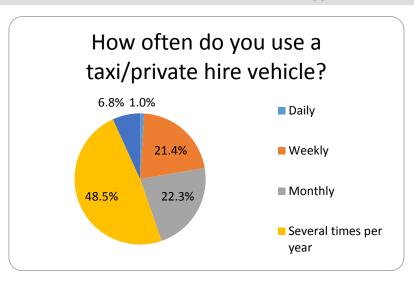
	, •				
Ans	swer Choice	Response Percent	Response Total		
1	16-20	2.9%	3		
2	21-30	7.8%	8		
3	31-40	16.5%	17		
4	41-50	21.4%	22		
5	51-60	24.3%	25		
6	60+	27.2%	28		
	answered 103				



	3. Do you have access to a car?				
Ans Cho		Response Percent	Response Total		
1	Yes	66.0%	68		
2	No	34.0%	35		
		answered	103		
		skipped	0		

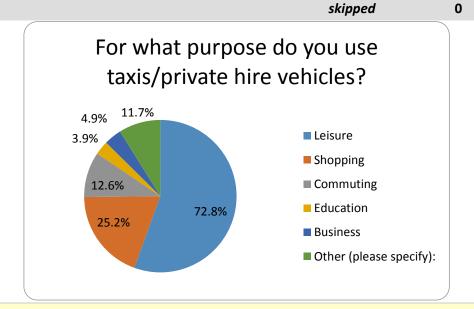


4. How often do you use a taxi/private hire vehicle?			
Ar	swer Choice	Response Percent	Response Total
1	Daily	1.0%	1
2	Weekly	21.4%	22
3	Monthly	22.3%	23
4	Several times per year	48.5%	50
5	Once a year or less	6.8%	7
		answered	103
		skipped	0



5. For what purpose do you use taxis/private hire vehicles	5.	For what pur	rpose do vou	use taxis/priv	ate hire vehicles?
--	----	--------------	--------------	----------------	--------------------

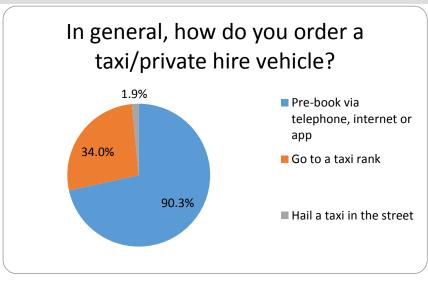
Answer Choice	Response Percent	Response Total	
1 Leisure	72.8%	75	
2 Shopping	25.2%	26	
3 Commuting	12.6%	13	
4 Education	3.9%	4	
5 Business	4.9%	5	
6 Other (please specify):	11.7%	12	
answered 103			



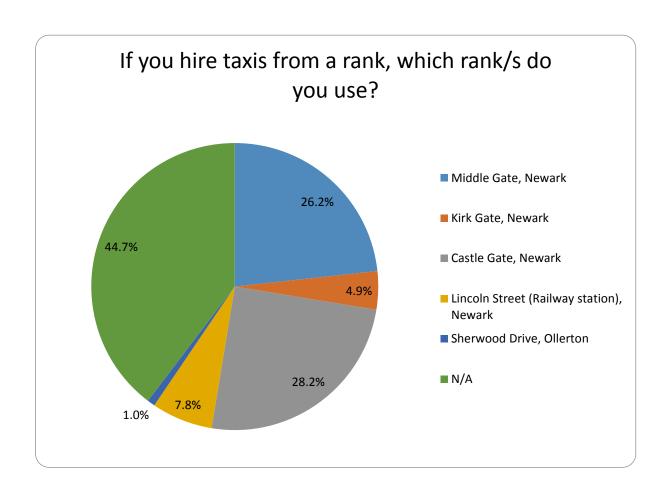
6. In general, how do you order a taxi/private hire vehicle?

Ar	nswer Choice	Response Percent	Response Total
1	Pre-book via telephone, internet or app	90.3%	93
2	Go to a taxi rank	34.0%	35
3	Hail a taxi in the street	1.9%	2

answered 103 skipped 0

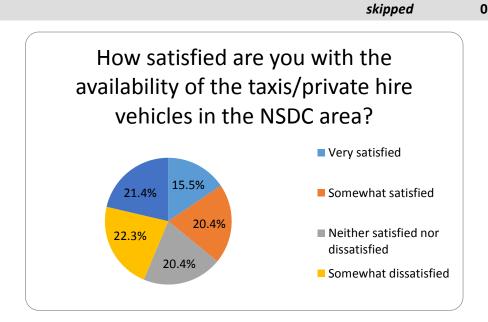


	7. If you hire taxis from a rank, which rank/s do you use?			
Ar	swer Choice	Response Percent	Response Total	
1	Middle Gate, Newark	26.2%	27	
2	Kirk Gate, Newark	4.9%	5	
3	Castle Gate, Newark	28.2%	29	
4	Lincoln Street (Railway station), Newark	7.8%	8	
5	Sherwood Drive, Ollerton	1.0%	1	
6	N/A	44.7%	46	
		answered	103	
		skipped	0	

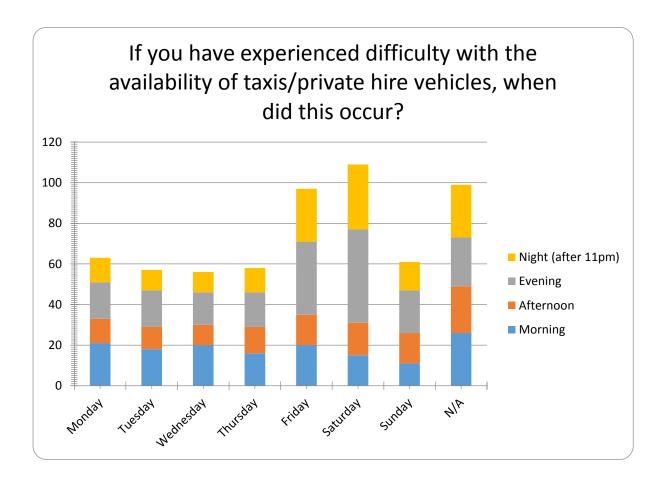


8.	How satisfied are you with the availability of the taxis/private hire vehicles in the NSDC
	area?

Ar	swer Choice	Response Percent	Response Total
1	Very satisfied	15.5%	16
2	Somewhat satisfied	20.4%	21
3	Neither satisfied nor dissatisfied	20.4%	21
4	Somewhat dissatisfied	22.3%	23
5	Very dissatisfied	21.4%	22
		answered	103

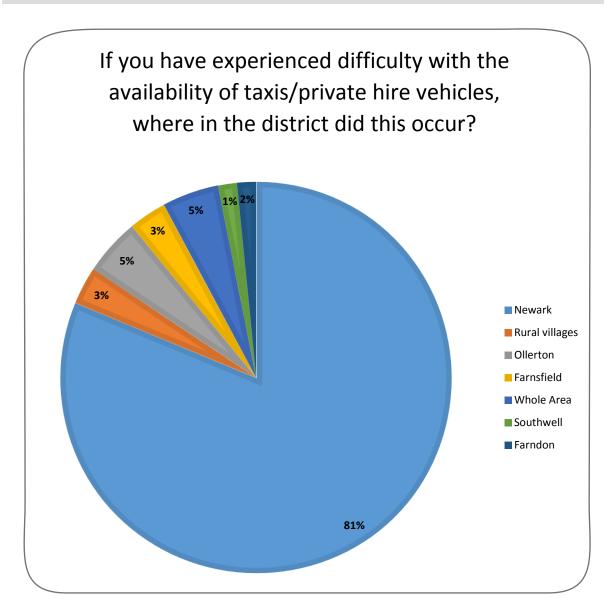


nswe	er Choice	Morning	Afternoon	Evening	Night (after 11pm)	Response Total
1	Monday	21	12	18	12	63
2	Tuesday	18	11	18	10	57
3	Wednesday	20	10	16	10	56
4	Thursday	16	13	17	12	58
5	Friday	20	15	36	26	97
6	Saturday	15	16	46	32	109
7	Sunday	11	15	21	14	61
8	N/A	26	23	24	26	99

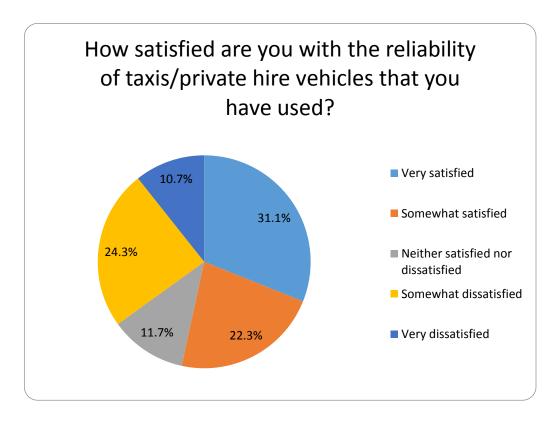


10. If you have experienced difficulty with the availability of taxis/private hire vehicles, where	
in the district did this occur?	

Answer Choice		Response Percent	Response Total
1		100.0%	68
answe		answered	68
		skipped	35



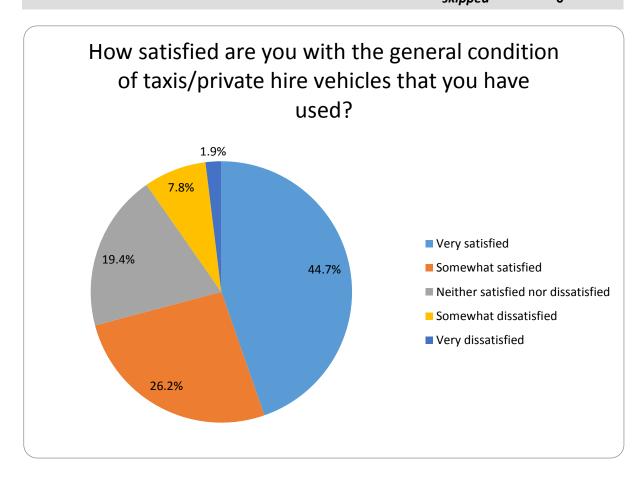
11	11. How satisfied are you with the reliability of taxis/private hire vehicles that you have used?				
Answer Choice Response Percent Response Total					
1	Very satisfied	31.1%	32		
2	Somewhat satisfied	22.3%	23		
3	Neither satisfied nor dissatisfied	11.7%	12		
4	Somewhat dissatisfied	24.3%	25		
5	Very dissatisfied	10.7%	11		
		answered	103		
		skipped	0		



12. Please provide comments as to why you have chosen the answer in the previous question					
Answer Choice		Response Percent	Response Total		
1		100.0%	103		
		answered	103		
		skipped	0		

13. How satisfied are you with the general condition of taxis/private hire vehicles that you have used?

Ar	nswer Choice	Response Percent	Response Total
1	Very satisfied	44.7%	46
2	Somewhat satisfied	26.2%	27
3	Neither satisfied nor dissatisfied	19.4%	20
4	Somewhat dissatisfied	7.8%	8
5	Very dissatisfied	1.9%	2
		answered	103
		skipped	0

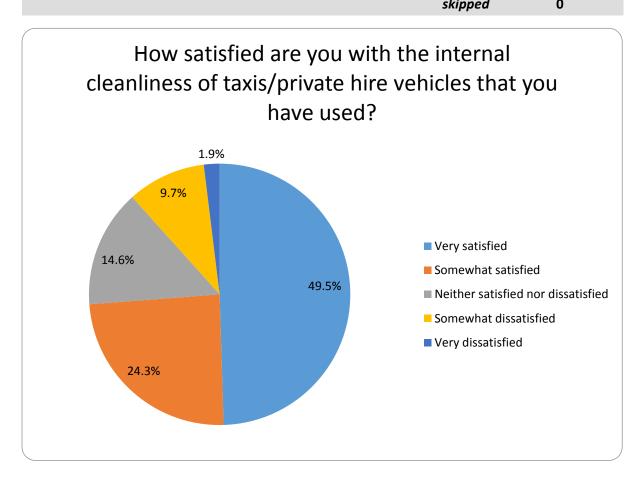


14. Please provide comments as to why you have chosen the answer in the previous question

Answer Choice		Response Percent	Response Total
1		100.0%	103
answere		answered	103
		skinned	0

15. How satisfied are you with the internal cleanliness of taxis/private hire vehicles that you have used?

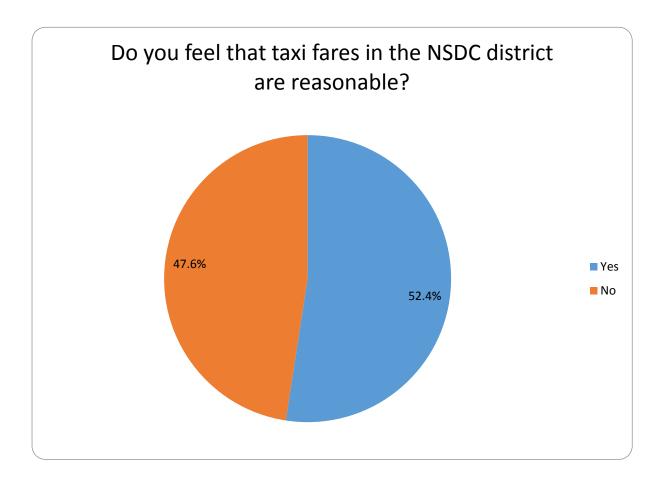
Ar	swer Choice	Response Percent	Response Total		
1	Very satisfied	49.5%	51		
2	Somewhat satisfied	24.3%	25		
3	Neither satisfied nor dissatisfied	14.6%	15		
4	Somewhat dissatisfied	9.7%	10		
5	Very dissatisfied	1.9%	2		
		answered	103		
		skinned	0		



16. Please provide comments as to why you have chosen the answer in the previous question

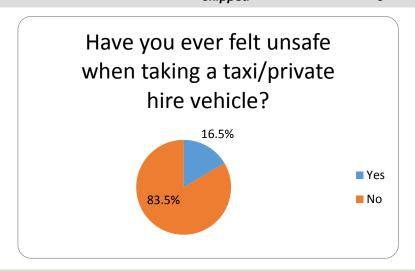
Answer Choice		Response Percent	Response Total
1		100.0%	103
		answered	103
		skipped	0

17.	17. Do you feel that taxi fares in the NSDC district are reasonable?					
Answer Choice		Response Percent	Response Total			
1	Yes	52.4%	54			
2	No	47.6%	49			
		answered	103			
		skipped	0			

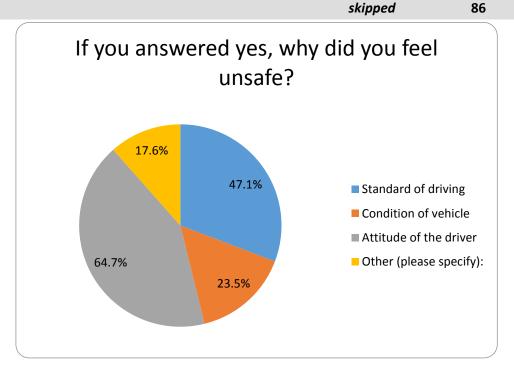


18. P	18. Please provide comments as to why you have chosen the answer in the previous question					
Answer Choice		Response Percent	Response Total			
1		100.0%	103			
		answered	103			
		skipped	0			

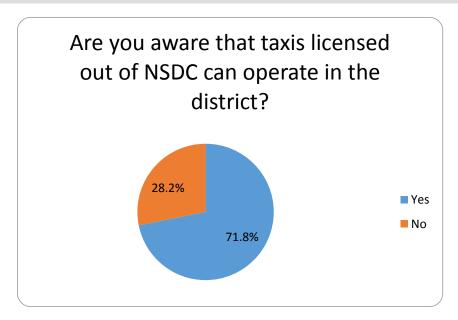
19.	19. Have you ever felt unsafe when taking a taxi/private hire vehicle?					
Answer Choice		Response Percent	Response Total			
1	Yes	16.5%	17			
2	No	83.5%	86			
		answered	103			
		skipped	0			



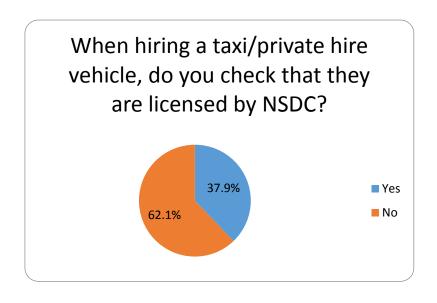
20. If you answered yes, why did you feel unsafe? **Answer Choice Response Percent Response Total** Standard of driving 8 47.1% Condition of vehicle 23.5% 4 Attitude of the driver 64.7% 11 Other (please specify): 17.6% 3 answered **17**



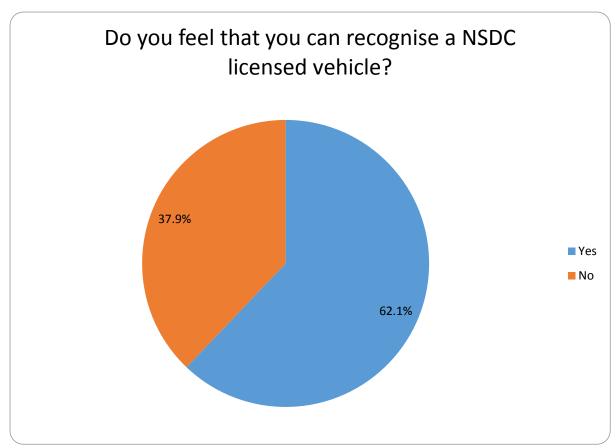
21. Are you aware that taxis licensed out of NSDC can operate in the district?				
Answer Choice		Response Percent	Response Total	
1	Yes	71.8%	74	
2 No		28.2%	29	
		answered	103	
		skipped	0	



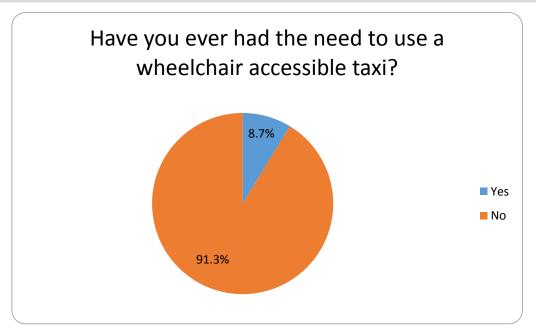
22. When hiring a taxi/private hire vehicle, do you check that they are licensed by NSDC? **Answer Response Percent Response Total** Choice 39 1 Yes 37.9% 2 No 62.1% 64 answered 103 0 skipped



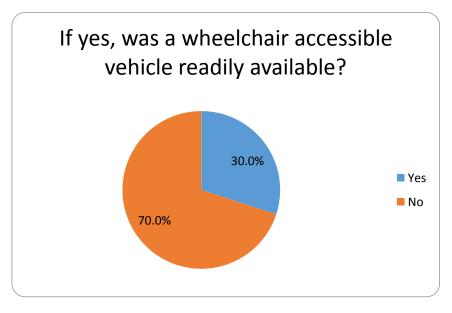
23. Do you feel that you can recognise a NSDC licensed vehicle?				
Answer Choice		Response Percent	Response Total	
1	Yes	62.1%	64	
2 No		37.9%	39	
		answered	103	
		skipped	0	



24. Have you ever had the need to use a wheelchair accessible taxi?				
Answer Choice		Response Percent	Response Total	
1	Yes	8.7%	9	
2	No	91.3%	94	
		answered	103	
		skipped	0	



25. If yes, was a wheelchair accessible vehicle readily available?				
Answer Response Percent		Response Percent	Response Total	
1	Yes	30.0%	3	
2 No		70.0%	7	
answered 10				
		skipped	93	



2

26. How satisfied were you with your experience of using a wheelchair accessible taxi?				
Ar	swer Choice	Response Percent	Response Total	
1	Very satisfied	20.0%	2	
2	Somewhat satisfied	20.0%	2	
3	Neither satisfied nor dissatisfied	20.0%	2	

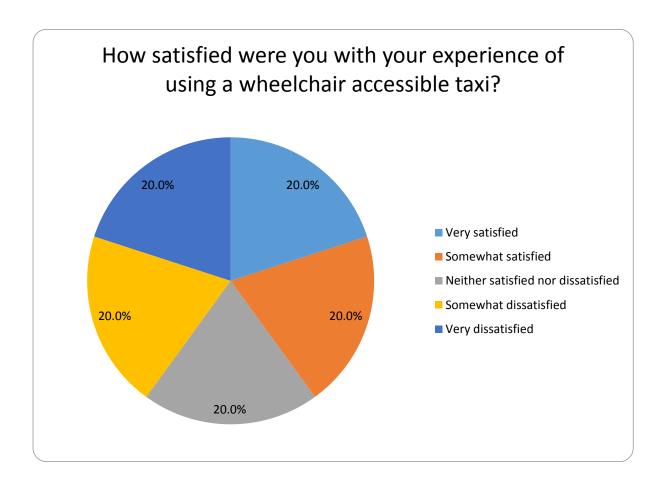
4 Somewhat dissatisfied5 Very dissatisfied

answered 10 skipped 93

93

20.0%

20.0%

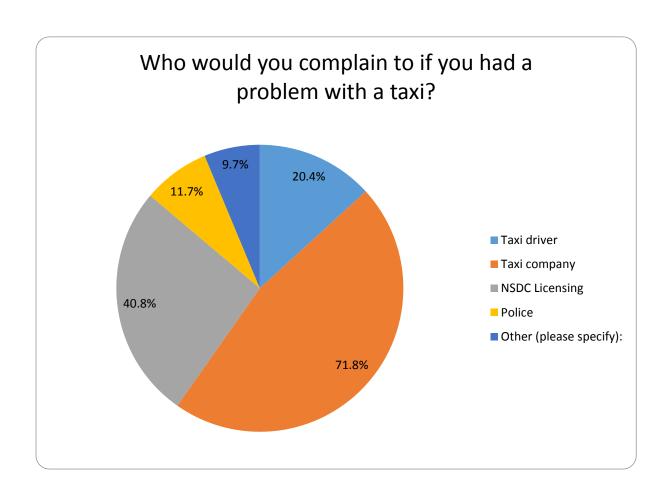


27. Please provide comments as to why you have chosen the answer in the previous question

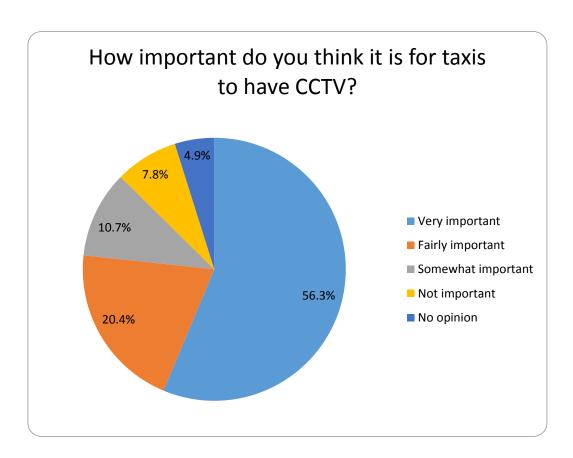
Answe r Choice	Response Percent	Response Total
1	100.0%	10
	answered	10

skipped

28. Who would you complain to if you had a problem with a taxi?				
Answer Choice Response Percent Respo				
1	Taxi driver	20.4%	21	
2	Taxi company	71.8%	74	
3	NSDC Licensing	40.8%	42	
4	Police	11.7%	12	
5	Other (please specify):	9.7%	10	
		answered	103	
		skipped	0	



29	29. How important do you think it is for taxis to have CCTV?				
Answer Choice Response Percent Response Total			Response Total		
1	Very important	56.3%	58		
2	Fairly important	20.4%	21		
3	Somewhat important	10.7%	11		
4	Not important	7.8%	8		
5	No opinion	4.9%	5		
		answered	103		
		skipped	0		



Please provide comments as to why you have chosen the answer in the previous question				
Answe Choice	-	Response Percent	Response Total	
1 100.0%		100.0%	103	
answered 103			103	
	skipped 0			